Welcome and First Lecture

Department of Government London School of Economics and Political Science 1 Substantive Material

2 Introductions

3 Administrative Stuff

Claims

- Politics is full of claims
- The credibility of claims depends on the strength of evidence and argument
- This class aims to give you tools to:
 - make credible claims, and
 - evaluate claims made by others

An Example



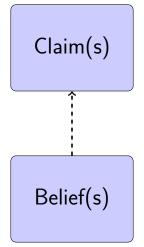
Source: Larry Elliott, The Guardian, Sep. 27, 2016

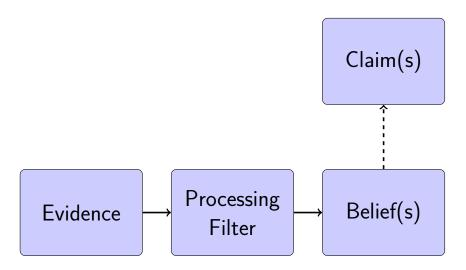
Definitions

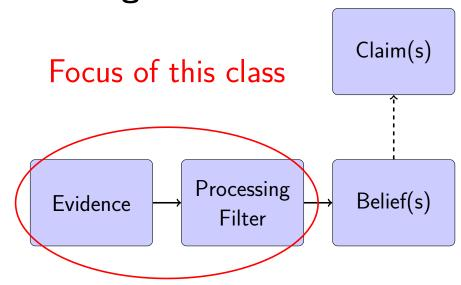
■ Inference: "a belief based on evidence and rules for processing that evidence"

Methodology: "tools for gathering and analyzing data to try to make valid inferences"

Claim(s)







Question for you

How might be draw an inference about the effect of Brexit on economic competitiveness?

Two Categories of Inference

- Descriptive Inference
 - What are the facts?

- 2 Causal Inference
 - Why does something occur?

Descriptive Inference

- Sometimes seen as the lesser type of inference
- Still often very interesting
- Examples
 - Is the climate changing?
 - Is the United States politically polarized?
 - Is global terrorism increasing?
 - Is Azerbaijan a democracy?

Causal Inference I

- Typically what we are interested in
- Questions about "why?"
- Examples
 - Why is the climate changing?
 - Why is the United States politically polarized?
 - Why is (or is not) global terrorism increasing?
 - Why is (or is not) Azerbaijan a democracy?

Causal Inference II

Typically start with either:

an outcome (dependent variable)

or

2 a cause (independent variable)

Causal Inference: 2 Types

Reverse

If what, then Y? What causes Y?

Associated with a search for causes

ex. What causes climate change?

Forward

If X, then what?
What happens if X?

Associated with "Experimentation"

ex. What happens if we release greenhouse gases into the air?

Which of these is a causal research question?

- 1 Will Labour win the next UK general election?
- What had to have happened for Labour to win the last UK general election?
- 3 How has Labour's electoral performance changed over the last three decades?
- 4 What was the result of the last UK general election?
- What role did the economy have on the last UK general election?

Which of these is a causal research question?

- 1 Will Labour win the next UK general election?
- What had to have happened for Labour to win the last UK general election?
- 3 How has Labour's electoral performance changed over the last three decades?
- What was the result of the last UK general election?
- What role did the economy have on the last UK general election?

Which of these is a causal research question?

- 1 Will Labour win the next UK general election?
- What had to have happened for Labour to win the last UK general election?
- 3 How has Labour's electoral performance changed over the last three decades?
- What was the result of the last UK general election?
- What role did the economy have on the last UK general election?

Good research questions

Start from political problem or puzzle

Builds on an existing research literature

Non-obvious¹

¹Note: evolving standard

Which is a better RQ?

Why was Germany allocated 96 seats in the European Parliament during the 2014 elections?

Why was "degressive proportionality" chosen as the method of allocating seats in the EP?

Which is a better RQ?

Given what we know from Skocpol about the causes of social revolutions, why haven't such revolutions occurred in several post-Soviet states in Central Asia?

Given my conversations with taxi drivers during my weekend holiday in Tashkent, why hasn't Uzbekistan become a full-fledged democracy?

Which is a better RQ?

How do social media facilitate Britons' decisions about where to take a summer holiday?

How did social media use shape the development of "Arab Spring" protests in Egypt?

Other ways to generate research questions

- Puzzle-driven
- 2 Theory-driven
- 3 Data-driven
- 4 Method-driven

Scientific method

- Research question(s)
- 2 Clarify the core concepts
- 3 Develop (causal) theory
- 4 Derive specific, testable hypotheses
- Plan data collection
- 6 Gather data/evidence
- Analyze data
- Draw inferences

Questions?

1 Substantive Material

2 Introductions

3 Administrative Stuff

Who am I?

- Thomas Leeper
- Assistant Professor in Political Behaviour
- Originally from Minnesota (USA)
- Interested in public opinion and political psychology
- Office hours:
 Mon 10:30–1:30; Fri 9:30-10:30 CON 4.11
 (Sign-up on LSE for You)
 Otherwise, email: T.Leeper@lse.ac.uk

Who is your GTA?

- Elena Pupaza
- PhD candidate at LSE
- Email: E.C.Pupaza@lse.acuk

Who are you?

- Introduce yourself to a neighbour
- Where are you from?
- What interests you about government or politics?
- What do you hope to learn from the course?

1 Substantive Material

2 Introductions

3 Administrative Stuff

Course Resources

- Reading List: http://readinglists.lse.ac.uk/lists/
 - B821602E-0B75-9923-D8C5-457373E1789E. ht.ml
- Toshkov's Research Design in Political Science
- Moodle:

```
https://moodle.lse.ac.uk/course/view.
php?id=4889
```

- Slides (after lecture)
- Forums
- Assignments

Textbook



Schedule: Michaelmas Term

```
MT 1 Introduction (Sep. 29)
MT 2 Concepts: "I'll know it when I see it" (Oct. 6)
MT 3 Measurement: Concepts in Practice (Oct. 13)
MT 4 Tabulation and Visualization (Oct. 20)
MT 5 Description and Evidence Gathering (Oct. 27)
Reading Week
MT 7 Translating Texts into Interpretations and Numbers
(Nov. 10)
MT 8 Actually Talking to People: Participant Observation
(Nov. 17)
MT 9 Sampling and Representativeness (Nov. 24)
MT 10 Ethics and Research Integrity (Dec. 1)
MT 11 From Description to Causation (Dec. 8)
```

Schedule: Lent Term

LT 1 Causality: Developing Explanations (Jan. 12)

LT 2 Theory Development and Hypothesis Generation (Jan.

19)

LT 3 Literature Review (Jan. 26)

LT 4 Case Comparisons (Feb. 2)

LT 5 Causal Mechanisms (Feb. 9)

Reading Week

LT 7 Statistical Inference (Feb. 23)

LT 8 Getting to Regression: The Workhorse of Quantitative

Political Analysis (Mar. 2)

LT 9 Matching and Regression: Accounting for Rival

Explanations (Mar. 9)

LT 10 Experimental Design and the Search for

Quasi-Experiments (Mar. 16)

LT 11 Conclusion, Exam Prep, Synthesis (Mar. 23)

R

- In several weeks, we will have lab activities and problem sets involving work with quantitative data
- We will use R for this
- Download from: https://cran.r-project.org/

Learning Outcomes

- I Identify theories, hypotheses, and methods used in empirical political science research.
- 2 Apply different methods to political science research questions.
- 3 Analyse data to measure concepts, make comparisons, and draw inferences.
- 4 Define causation and the multiple ways of reaching causal inferences.
- 5 Communicate political science concepts, theories, and methods in writing.

Summative Assessment

- Breadth: 2-hour written exam (ST)
 - Similar to last year's paper
 - Sample paper will be available on Moodle

Depth: 3000-word research design proposal

Research Design Proposal

- Research question
- Theoretical contribution
- Testable hypotheses
- Description of the proposed data collection and analysis
- Due Date: Tues 20 March 2017 at 5:00pm

Identifying & Evaluating Claims Problem Set 1

Problem Sets

Concepts and Measurement	Problem Set 2	Tues. Nov. 7
Data Collection I	Problem Set 3	Tues. Nov. 21
Data Collection II	Problem Set 4	Tues. Dec. 5
Proposal Topics Presentation	Presentation	November
Causality	Problem Set 5	Tues. Jan. 16
Theory Evaluation	Problem Set 6	Tues. Feb. 13
Literature Review	Formative Essay	Reading Week
Article Critique	Problem Set 7	Tues. Feb. 27
Statistical analysis	Problem Set 8	Tues. Mar. 13

Tues. Oct. 17

Questions?

